

WORK SAMPLE PORTFOLIO

Annotated work sample portfolios are provided to support implementation of the Foundation – Year 10 Australian Curriculum.

Each portfolio is an example of evidence of student learning in relation to the achievement standard. Three portfolios are available for each achievement standard, illustrating satisfactory, above satisfactory and below satisfactory student achievement. The set of portfolios assists teachers to make on-balance judgements about the quality of their students' achievement.

Each portfolio comprises a collection of students' work drawn from a range of assessment tasks. There is no predetermined number of student work samples in a portfolio, nor are they sequenced in any particular order. Each work sample in the portfolio may vary in terms of how much student time was involved in undertaking the task or the degree of support provided by the teacher. The portfolios comprise authentic samples of student work and may contain errors such as spelling mistakes and other inaccuracies. Opinions expressed in student work are those of the student.

The portfolios have been selected, annotated and reviewed by classroom teachers and other curriculum experts. The portfolios will be reviewed over time.

ACARA acknowledges the contribution of Australian teachers in the development of these work sample portfolios.

THIS PORTFOLIO: YEAR 3 ENGLISH

This portfolio provides the following student work samples:

- Sample 1 Response to visual text: Into the Forest
- Sample 2 Information text: Turtles
- Sample 3 Reading aloud: Save Our Skate Park
- Sample 4 Narrative text: The Naughty Kookaburra
- Sample 5 Interpreting text: Stolen Girl
- Sample 6 Response to visual text: *Window*
- Sample 7 Presentation: Television cooking show

This portfolio of student work includes responses to a variety of texts and the development of a range of written and oral texts. The student reads aloud, utilising reading strategies to enhance comprehension (WS3). The student selects information from, and interprets and responds to, informative, visual and literary texts (WS1, WS2, WS4, WS5, WS6). The student creates a range of engaging and cohesive texts to entertain, inform and persuade (WS1, WS2, WS4, WS5, WS6, WS7). The student delivers a presentation to engage an audience by taking on a familiar role and evaluates a presentation made by a peer (WS7).

COPYRIGHT

Student work samples are not licensed under the creative commons license used for other material on the Australian Curriculum website. Instead, you may view, download, display, print, reproduce (such as by making photocopies) and distribute these materials in unaltered form only for your personal, non-commercial educational purposes or for the non-commercial educational purposes of your organisation, provided that you retain this copyright notice. For the avoidance of doubt, this means that you cannot edit, modify or adapt any of these materials and you cannot sub-license any of these materials to others. Apart from any uses permitted under the Copyright Act 1968 (Cth), and those explicitly granted above, all other rights are reserved by ACARA. For further information, refer to (http://www.australiancurriculum.edu.au/Home/copyright).





Response to visual text: Into the Forest

Year 3 English achievement standard

The parts of the achievement standard targeted in the assessment task are highlighted.

Receptive modes (listening, reading and viewing)

By the end of Year 3, students understand how content can be organised using different text structures depending on the purpose of the text. They understand how language features, images and vocabulary choices are used for different effects.

They read texts that contain varied sentence structures, a range of punctuation conventions, and images that provide additional information. They identify literal and implied meaning connecting ideas in different parts of a text. They select information, ideas and events in texts that relate to their own lives and to other texts. They listen to others' views and respond appropriately.

Productive modes (speaking, writing and creating)

Students understand how language features are used to link and sequence ideas. They understand how language can be used to express feelings and opinions on topics. Their texts include writing and images to express and develop in some detail experiences, events, information, ideas and characters.

Students create a range of texts for familiar and unfamiliar audiences. They contribute actively to class and group discussions, asking questions, providing useful feedback and making presentations. They demonstrate understanding of grammar and choose vocabulary and punctuation appropriate to the purpose and context of their writing. They use knowledge of sounds and high frequency words to spell words accurately, checking their work for meaning. They write using joined letters that are accurately formed and consistent in size.

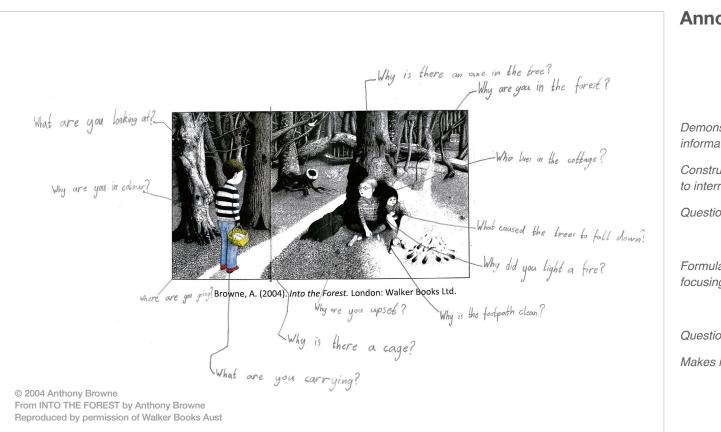
Summary of task

The students explored the illustrations in the book *Into the Forest* by Anthony Browne. They were to look at an image and compose open questions about it. Their questions could be directed to the characters in the book or to the author.



Year 3 Above satisfactory

Response to visual text: Into the Forest



Annotations

Demonstrates understanding that images are used to convey information, ideas and a mood.

Constructs a set of questions that go beyond what is in an image to interrogate a visual text.

Questions the artist's image-making choices of colour.

Formulates different kinds of questions including questions focusing on characters' actions and motivations.

Questions literal information in an illustration.

Makes inferences based on information in an illustration.

Copyright



Information text: Turtles

Year 3 English achievement standard

The parts of the achievement standard targeted in the assessment task are highlighted.

Receptive modes (listening, reading and viewing)

By the end of Year 3, students understand how content can be organised using different text structures depending on the purpose of the text. They understand how language features, images and vocabulary choices are used for different effects.

They read texts that contain varied sentence structures, a range of punctuation conventions, and images that provide additional information. They identify literal and implied meaning connecting ideas in different parts of a text. They select information, ideas and events in texts that relate to their own lives and to other texts. They listen to others' views and respond appropriately.

Productive modes (speaking, writing and creating)

Students understand how language features are used to link and sequence ideas. They understand how language can be used to express feelings and opinions on topics. Their texts include writing and images to express and develop in some detail experiences, events, information, ideas and characters.

Students create a range of texts for familiar and unfamiliar audiences. They contribute actively to class and group discussions, asking questions, providing useful feedback and making presentations. They demonstrate understanding of grammar and choose vocabulary and punctuation appropriate to the purpose and context of their writing. They use knowledge of sounds and high frequency words to spell words accurately, checking their work for meaning. They write using joined letters that are accurately formed and consistent in size.

Summary of task

The students wrote an information report about a topic that they were keenly interested in. They were required to research the topic using the school library and the internet. They then rewrote this information in their own words.





Year 3 Above satisfactory

Information text: Turtles

 Unties
 A turtle is a sea creature who swims in the ocean.
 Shell
 This paragraph is all about shells. A turtle is the only reptil
 that has a shell. The shell is made of leathery materail.
 turtle get protection from their shell. Sea turtles have light
 shells, so they can swim more easily. Tortoises have heavy shell
 Baby turtles: F
 This paragraph is about Baby turtles. When a baby turtle
 is born it digs it way to the surface. When their mother
 dies they are okay to take care of theirselfs. They hatch out
 of their eggs. Baby turtles are really really small and any
 Their-eggs are all covered in sand. Baby turtles can survive
 inisthe water when baby turtles get big they law eggs

Annotations

Creates a well-structured informative text for a familiar audience.

Uses relating verbs to write elaborated descriptions, for example, 'the shell is made of leathery material'.

Organises a text into paragraphs with effective subheadings.

Uses simple and complex sentence structures to present information clearly.

Copyright



Year 3 Above satisfactory

Information text: Turtles

Turtes		jiz. , l, ,)		
This pr	Improved is very alian	at downat to	rhos hurbos	340.
COLOUVEN	reptile Their are down	vontiles histor	and the factor	UP
turtle cari	lay eggs, Ito 200. Turt	ies have flipper	3 50 they can	15.1
swim. The	24 are graceful swimm	ers. There are	lots of differe	ent
kinds of	turtles.		alot of	
You can	try to get a pet tu	tle and disco	wer facts.	
			<u>, , , , , , , , , , , , , , , , , , , </u>	
	Information Report	- Plan		
Definition: 1: 15	a sea creature that is	a replije		
Shell: colurio	rotertion/material			
Patries small	dia to surface survive le	005		
Turtles twinste	timpersteans anotal si	- in water		
with with f	appendice of anteror si	MUTURIS		

Annotations

Incorporates well-chosen topic vocabulary including some technical words, for example, 'reptile'.

Uses descriptive noun groups, for example, 'graceful swimmers'.

Plans writing.

Copyright





Reading aloud: Save Our Skate Park

Year 3 English achievement standard

The parts of the achievement standard targeted in the assessment task are highlighted.

Receptive modes (listening, reading and viewing)

By the end of Year 3, students understand how content can be organised using different text structures depending on the purpose of the text. They understand how language features, images and vocabulary choices are used for different effects.

They read texts that contain varied sentence structures, a range of punctuation conventions, and images that provide additional information. They identify literal and implied meaning connecting ideas in different parts of a text. They select information, ideas and events in texts that relate to their own lives and to other texts. They listen to others' views and respond appropriately.

Productive modes (speaking, writing and creating)

Students understand how language features are used to link and sequence ideas. They understand how language can be used to express feelings and opinions on topics. Their texts include writing and images to express and develop in some detail experiences, events, information, ideas and characters.

Students create a range of texts for familiar and unfamiliar audiences. They contribute actively to class and group discussions, asking questions, providing useful feedback and making presentations. They demonstrate understanding of grammar and choose vocabulary and punctuation appropriate to the purpose and context of their writing. They use knowledge of sounds and high frequency words to spell words accurately, checking their work for meaning. They write using joined letters that are accurately formed and consistent in size.

Summary of task


Students were asked to read a text aloud and to answer literal and inferential questions about the purpose of the text and the information it contained. This was the first reading of the text.







Reading aloud: Save Our Skate Park



Annotations

Copyright

Student work samples are not licensed under the creative commons license used for other material on the Australian Curriculum website. Instead, a more restrictive licence applies. For more information, please see the first page of this set of work samples and the copyright notice on the Australian Curriculum website (<u>http://www.australiancurriculum.edu.au/Home/copyright</u>).

action Australian Curriculum, Assessment and Reporting Authority





Narrative text: The Naughty Kookaburra

Year 3 English achievement standard

The parts of the achievement standard targeted in the assessment task are highlighted.

Receptive modes (listening, reading and viewing)

By the end of Year 3, students understand how content can be organised using different text structures depending on the purpose of the text. They understand how language features, images and vocabulary choices are used for different effects.

They read texts that contain varied sentence structures, a range of punctuation conventions, and images that provide additional information. They identify literal and implied meaning connecting ideas in different parts of a text. They select information, ideas and events in texts that relate to their own lives and to other texts. They listen to others' views and respond appropriately.

Productive modes (speaking, writing and creating)

Students understand how language features are used to link and sequence ideas. They understand how language can be used to express feelings and opinions on topics. Their texts include writing and images to express and develop in some detail experiences, events, information, ideas and characters.

Students create a range of texts for familiar and unfamiliar audiences. They contribute actively to class and group discussions, asking questions, providing useful feedback and making presentations. They demonstrate understanding of grammar and choose vocabulary and punctuation appropriate to the purpose and context of their writing. They use knowledge of sounds and high frequency words to spell words accurately, checking their work for meaning. They write using joined letters that are accurately formed and consistent in size.

Summary of task

Students undertook this task as part of an investigation into how the structure and features in narrative text contribute to its effectiveness. Prior lessons leading to this task included:

- shared reading of narrative texts and discussion of narrative features including sequence of events, dialogue and past tense verbs
- modelling of words to use instead of 'said', for example, 'whispered', 'announced', 'sighed'.

No extra support was given for this task other than an introduction and an explanation. Students worked in pencil and could make changes as they worked.


Students were asked to:

- study a series of four pictures and consider the story the pictures were telling
- use the series of pictures to create a sequential narrative incorporating dialogue.





Narrative text: The Naughty Kookaburra



© Valerie Johns and Steven Walker 2001 Illustrators: Maria Yoong and Terry Allen Macmillan English: Focus on Texts 3, page 11 Published by Macmillan Education Australia, South Yarra, Victoria Reproduced by permission of Macmillan Education Australia

	TINI					
	On The Naughty Kookabura					
	Il line day two kids wont to a hotdog					
	stall. Hey Sandy in hungry I want a					
	hot dog. Do you want a hot dog?" asked Nick.					
	hot dog. Do you want a hot dog?" asked Nick. " Ves I do?" replied Sandy, so they bought two hot dogs. While that happend a kookaburg					
	hat dogs While that has made hashed					
	Nor visus, the indipendia Rooka burg					
	This waiching greedily. Winn some hot dogs					
	was vatching greedily in Nimn some that dogs I keep want one of them, nummbled the					
4	kookaburg.					
	Nick and Sally had spent \$1.85 on					
	Nick and Sally had spent \$1.85 on the bot dogs." My hot dog tastes better than yours? Nick boasted." Year but mine is					
	then wower >> Nick boacted "6 year but missic					
	is him yours, the way of the start					
	. iss., bigger than yours " spluttered Sandy.					
	Just then Sandy heard a noise that make					
	her jump and her saysage propped on the					
	ground. "Ha Ha got us," laughed Nick. "My					
-	her jump and her saysage bropped on the ground. Ha Ha got ya, lugghed Nick. "My saysage droppeds cried Sandy. Then the					
	kookabura swooped down and got the savisar					
	1 NOOR & BUIG SWOOPER ROWN and you The sonsaid					

Annotations

Creates well-sequenced and complete narrative text based on familiar and imagined character types and settings.

Adapts features encountered in literary texts such as events sequenced in time and language used to create humour.

Employs paragraphs effectively to delineate sections in a narrative text.

Develops characters through the choice of a wide range of precise saying verbs in the past tense, for example, 'boasted', 'spluttered', 'laughed'.

Links events in a narrative text using conjunctions, for example, 'so', 'while' and text connectives, for example, 'just then'.

Uses knowledge of sound-letter correspondence and high-frequency words to achieve accurate spelling of most words, for example, 'naughty', 'replied', 'laughed' and attempt unknown words, for example, 'kookabura'.

Copyright





Interpreting text: Stolen Girl

Year 3 English achievement standard

The parts of the achievement standard targeted in the assessment task are highlighted.

Receptive modes (listening, reading and viewing)

By the end of Year 3, students understand how content can be organised using different text structures depending on the purpose of the text. They understand how language features, images and vocabulary choices are used for different effects.

They read texts that contain varied sentence structures, a range of punctuation conventions, and images that provide additional information. They identify literal and implied meaning connecting ideas in different parts of a text. They select information, ideas and events in texts that relate to their own lives and to other texts. They listen to others' views and respond appropriately.

Productive modes (speaking, writing and creating)

Students understand how language features are used to link and sequence ideas. They understand how language can be used to express feelings and opinions on topics. Their texts include writing and images to express and develop in some detail experiences, events, information, ideas and characters.

Students create a range of texts for familiar and unfamiliar audiences. They contribute actively to class and group discussions, asking questions, providing useful feedback and making presentations. They demonstrate understanding of grammar and choose vocabulary and punctuation appropriate to the purpose and context of their writing. They use knowledge of sounds and high frequency words to spell words accurately, checking their work for meaning. They write using joined letters that are accurately formed and consistent in size.

Summary of task


The text *Stolen Girl* by Trina Saffioti was read to the class. The students compared the images and accompanying text used. The students in small groups discussed how the illustrator used different visual elements to create meaning. The students were asked to:

- select a part of the text that connected to their life (or another text) and create their own illustrations
- respond to a series of questions explaining language choices and illustrations used in the text.





Interpreting text: Stolen Girl



Annotations

Uses a range of noun groups/phrases and prepositional phrases to enrich meaning in sentences, for example, 'the brown hand', 'with her family'.

Creates visual text and explains how it links to their own experiences and relates to other texts.

Copyright



Year 3 Above satisfactory

Interpreting text: Stolen Girl

Before	After
How does the illustrator represent the girl's life before she was taken away? Think about the techniques, colours, symbols and other art elements. She has: Regulationly friends and the elders. The colours are made by watercolours or paint and the colours are Orange and Sandy Red. The colours are a longly purply and blogg for the Sky at day and night. The colours are brighter when She is with her family but after they worn grey and dark. What do these illustrations make you think? It prokes me feel Sad and weky. I think how old she was when she get taken away to the childrens home. It makes me feel bad how the Australian Government treated the Aboriginals. Why?	How does the illustrator represent the girl's life after she was taken away? Think about the techniques, colours, symbols and other art elements. The pictores look darker and she starts to Slouch down in the car when she is being taken away. The Illustrator usually drawes pictores in circles which are closed in. What do these illustrations make you think? The Illustrations make you think? The Illustrations make we think why they changed her ram and I wonder is she ever saw her mether again. This book Makes me feel sad because she got taken away from her Mather, her fomily and the elders: Why?
Words and phrases the author used to describe the girl's life <u>before</u> she was taken away. • The girl would play with a small group of lizords • She spent her afternean salling asleep by the fire wile the eldass tell there storys. • Her mother would have in a hammark in bettween two trees. • Her mother took her down to the bank to fish and Swim. • Her mother told her how to hunt goanne as she walked hame. • They would aet Sugarbag honey from the eucalyptus bees.	In the mornings she bloold up on clean and lear

Annotations

Uses a range of technical vocabulary to describe text and images.

Analyses and evaluates images in a text in terms of the techniques used and the feelings evoked in the viewer.

Uses language of opinion to communicate views, for example, 'I wonder if', 'makes me feel sad'.

Uses correct sentence boundary punctuation.

Identifies language choices made by an author in creating a detailed description.

Copyright





Response to visual text: Window

Year 3 English achievement standard

The parts of the achievement standard targeted in the assessment task are highlighted.

Receptive modes (listening, reading and viewing)

By the end of Year 3, students understand how content can be organised using different text structures depending on the purpose of the text. They understand how language features, images and vocabulary choices are used for different effects.

They read texts that contain varied sentence structures, a range of punctuation conventions, and images that provide additional information. They identify literal and implied meaning connecting ideas in different parts of a text. They select information, ideas and events in texts that relate to their own lives and to other texts. They listen to others' views and respond appropriately.

Productive modes (speaking, writing and creating)

Students understand how language features are used to link and sequence ideas. They understand how language can be used to express feelings and opinions on topics. Their texts include writing and images to express and develop in some detail experiences, events, information, ideas and characters.

Students create a range of texts for familiar and unfamiliar audiences. They contribute actively to class and group discussions, asking questions, providing useful feedback and making presentations. They demonstrate understanding of grammar and choose vocabulary and punctuation appropriate to the purpose and context of their writing. They use knowledge of sounds and high frequency words to spell words accurately, checking their work for meaning. They write using joined letters that are clearly formed and consistent in size.

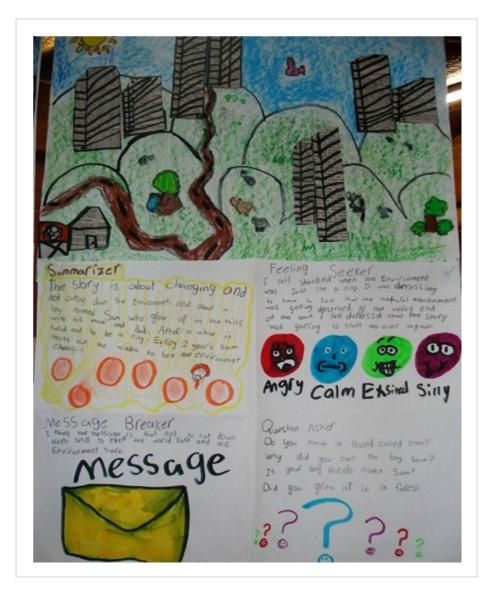
Summary of task

Students had been reading the wordless picture book *Window* by Jeannie Baker in small groups, with each member having a specific reading responsibility. For example, one role was 'message breaker' and another was 'feeling seeker'. Students were asked to create a summary of a personal response to the text. This task required the students to interpret the images to construct the events. They were asked to use the reading roles to organise their writing. They were also asked to use the roles as headings.





Response to visual text: Window



Annotations

Uses comprehension strategies to build literal meaning and make inferences, and connect ideas from different parts of a text, for example, understands that the images represent a sequence.

Uses developing evaluative vocabulary to express a point of view, for example, 'shocked', 'environment', 'destroyed'.

Uses images and writing to express ideas and opinions.

Uses complex sentences to link ideas in writing, for example, 'I felt shocked when the environment was just like a city'.

Uses a range of doing, thinking, saying and relating verbs.

Uses verb tense appropriate for this type of text.

Spells high-frequency words accurately, for example, 'about', 'city', 'have', and attempts new words using knowledge of sounds, for example, 'destroed' (destroyed).

Copyright





Presentation: Television cooking show

Year 3 English achievement standard

The parts of the achievement standard targeted in the assessment task are highlighted.

Receptive modes (listening, reading and viewing)

By the end of Year 3, students understand how content can be organised using different text structures depending on the purpose of the text. They understand how language features, images and vocabulary choices are used for different effects.

They read texts that contain varied sentence structures, a range of punctuation conventions, and images that provide additional information. They identify literal and implied meaning connecting ideas in different parts of a text. They select information, ideas and events in texts that relate to their own lives and to other texts. They listen to others' views and respond appropriately.

Productive modes (speaking, writing and creating)

Students understand how language features are used to link and sequence ideas. They understand how language can be used to express feelings and opinions on topics. Their texts include writing and images to express and develop in some detail experiences, events, information, ideas and characters.

Students create a range of texts for familiar and unfamiliar audiences. They contribute actively to class and group discussions, asking questions, providing useful feedback and making presentations. They demonstrate understanding of grammar and choose vocabulary and punctuation appropriate to the purpose and context of their writing. They use knowledge of sounds and high frequency words to spell words accurately, checking their work for meaning. They write using joined letters that are accurately formed and consistent in size.

Summary of task

In class, students were introduced to the structures and language features that are used in procedural texts. The students wrote a recipe which was later adapted and presented as a film script for a 'television cooking show'. The students also created a PowerPoint to be used as the background for their TV presentation.

In groups, students negotiated a rubric for the film script and presentation. After the filming of the 'television cooking show', the students shared their shows with a peer who assessed it based on the negotiated rubric.

The following student work sample comprises the script created by the student in preparation for filming and two video clips:

- Clip 1 Student presenting a cooking show
- Clip 2 Pair of students viewing the video of the cooking show, with one student providing feedback to the other student, using the rubric.

The class teacher supervised and guided students in the preparation of ingredients, including the use of the knife used to prepare food in the video clip.





Presentation: Television cooking show



Annotations

Copyright

Student work samples are not licensed under the creative commons license used for other material on the Australian Curriculum website. Instead, a more restrictive licence applies. For more information, please see the first page of this set of work samples and the copyright notice on the Australian Curriculum website (<u>http://www.australiancurriculum.edu.au/Home/copyright</u>).

action Australian Curriculum, Assessment and Reporting Authority





Presentation: Television cooking show



Annotations

Copyright

Student work samples are not licensed under the creative commons license used for other material on the Australian Curriculum website. Instead, a more restrictive licence applies. For more information, please see the first page of this set of work samples and the copyright notice on the Australian Curriculum website (<u>http://www.australiancurriculum, edu.au/Home/copyright</u>).

action Australian Curriculum, Assessment and Reporting Authority





Presentation: Television cooking show

Introduction:

Hi my name is

and today I'm going to

show you how to make the World's Best lemonade!

Requirements:

To make the World's best lemonade you are going to need the following things:

First of all you'll need these ingredients and materials:

- 2 lemons
- 2 cups
- A tablespoon
- White sugar
- 500 MLS of water

A knife

- A juicer
- And finally 2 straws

Annotations

Plans a presentation by creating a script.

Provides an effective introduction to a spoken presentation.

Uses structure and language features of a familiar type of text, that is a procedure.

Uses appropriate vocabulary for the topic of the text.

Copyright





Presentation: Television cooking show

Right, that's everything we need – let's get started.

firstly –cut up the two lemons and juice them next-pour the lemon juice in two cups now- add in about 500 MLS of water then- add in two tablespoons of white sugar now lets –add in any coloured straw in each cup Now Lastly - drink and enjoy your lemonade Also if the lemonade is to sour add in some more sugar if the lemonade is too sweet add in some more lemon

Thankyou for watching my show!

Annotations

Uses informal language features to establish a connection to the audience.

Chooses verbs to suit the purpose of the type of text.